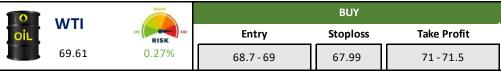
## **PMEX UPDATE**





The scrip is trading below its 50DMA. The RSI resides at 45.

DDENT	RRENT		BUY			
OIL	RISK	Entry	Stoploss	Take Profit		
74.58	0.39%	73.5 - 74	72.78	75.4 - 76		

The scrip is trading below its 50DMA. The RSI resides at 46.

Antha.	GOLD		BUY				
1.05 559.9	GOLD	RISK	Entry	Stoploss	Take Profit		
****	1,960.15	0.08%	1950 - 1955	1,944.6	1975 - 1985		
		L.					

The scrip is trading below its 50DMA. The RSI resides at 44.

1	GAS	MINON		BUY	
	GAS	RISK NICH	Entry	Stoploss	Take Profit
()	2.32	-0.39%	2.31 - 2.32	2.26	2.36 - 2.37

The scrip 4-hourly 50MA support resides at 2.272 while RSI stands at 56.

DREDIT	PLATIN	11104	SELL				
PLATINUM	PLATIN	RISK	Entry	Stoploss	Take Profit		
0.0000	979.6	-0.23%	995 - 990	1,002.66	970 - 960		

The scrip is trading below its 50DMA. The RSI resides at 38.

	SILVER	01300		BUY	
HISTINE	SILVER	RISK	Entry	Stoploss	Take Profit
1 OUNCE	23.87	0.20%	23.5 - 23.7	23.30	24.2 - 24.5

The scrip is trading below its 50DMA. The RSI resides at 47.

COPPER	BE31(B)	SELL				
COPPER	RISK	Entry	Stoploss	Take Profit		
3.81	-0.34%	3.83 - 3.82	3.85	3.75 - 3.73		

Copper Futures has 200DMA resistance near 3.81. RSI stands at 50.

<b>(</b>	COTTON	COTTON		BUY			
(\$)	COTTON	RISK	Entry	Stoploss	Take Profit		
)	82.78	0.15%	82.25 - 82.5	81.76	84 - 85.3		

The scrip has 200DMA at 82.77. The RSI stands at 41.

DOW DOW	
Entry Stoploss Take Pro	it
34,457 -0.21% 34700 - 34600 34,750 34300 - 34	250

The scrip has 50DMA support at 33646. RSI stands at 68.

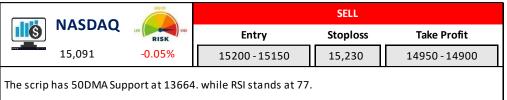
	S&P 500	4131114		SELL	
	3&P 300	RISK	Entry	Stoploss	Take Profit
	4,416	-0.02%	4470 - 4450	4,480	4420 - 4400

The index has 50 DMA support at 4187.RSI stands near 75.

<sup>\*</sup> The risk meter is the graphical representation of the probability of the success of the trading signal.

## PMEX UPDATE





	USD-JPY	RISK	Entry	Stoploss	Take Profit
	140.11	-0.08%	140.3 - 140	140.77	139.1 - 138.85
The scrip	has 200DMA at	: 137.26.RSI sta	ands near 60.	-	

ELID LICD	MILITA		BUY				
EUR-USD	RISK	Entry	Stoploss	Take Profit			
1.0787	-0.06%	1.075 - 1.078	1.0722	1.081 - 1.082			
The scrip has 4-hourly 200MA resistance at 1.0837 while RSI stands at 60.							



The scrip has 4-hourly 50MA support at 1.2487. RSI stands at 58.

## **Major Headlines**

Oil steadies as market awaits US Federal Reserve rate outlook Oil prices inched up slightly in Asian morning trade on Wednesday as investors awaited the outcome of the U.S. Dow Jones futures were little changed overnight, along with benchmarks climbed more than 3% on Tuesday on hopes of rising fuel demand after China's central bank lowered a shortterm lending rate. "It seems that the short-term hot see more...

# cut

on the grounds that easing inflation gives the Fed more see more... Committee (FOMC) monetary policy meeting by poking see more...

## Dow Jones Futures: Nasdag Looks Extended As Fed Decision Looms; What Investors Need Now

Federal Reserve's June meeting, key economic data from China S&P 500 futures and Nasdag futures. The Federal Reserve will and government data on U.S. crude stockpiles. Both announce its policy decision Wednesday afternoon, with markets expecting a "hawkish pause. The stock market rally continued as CPI inflation data reinforced bets that the Fed will session and currently trade around the 1.0780-1.0775 area, take no action on Wednesday Meanwhile, hopes for see more...

# halt keeps Yen bears hopeful past 139.90

losses as investors awaited more cues from the conclusion of Wednesday in Europe, despite snapping a three-day uptrend a Federal Reserve meeting later in the day, while copper prices by retreating from a one-week high to around 140.00 at the benefited from an interest rate cut in China. Soft U.S. inflation latest. In doing so, the Yen pair portrays the market's cautious

### EUR/USD retreats further from multi-week top, dips to 1.0780-75 ahead of Fed

The EUR/USD pair comes under some selling pressure on Wednesday and moves further from over a three-week peak, around the 1.0825 region touched the previous day. Spot prices remain on the defensive heading into the European down nearly 0.15% for the day. A generally softer see more...

## Gold muted as Fed meeting looms, copper rallies on China rate USD/JPY Price Analysis: Previous resistance line, Fed's hawkish GBP/USD prints bullish consolidation near 1.2600 on uninspiring UK GDP, Fed in the spotlight

Gold prices moved little on Wednesday after three days of USD/JPY bears struggle to keep the reins amid early GBP/USD pays little heed to the mixed UK data as it remains sidelined around 1.2600 after a slew of British economics released heading into Wednesday's London open. The reason could be linked to the market's cautious mood ahead of the data triggered a rally in most risk-driven markets on Tuesday, mood ahead of the all-important Federal Open Market Federal Open Market Committee (FOMC) monetary policy meeting. Also, the lack of uniformity in data and doubt see more.

<sup>\*</sup> The risk meter is the graphical representation of the probability of the success of the trading signal.

## **ECONOMIC CALENDAR**



Event	Dates	Time	Currency	Importance	Actual	Forecast	Previous
Core CPI (MoM) (May)	13-Jun-23	5:30 PM	USD	High Volatility		0.40%	0.40%
CPI (MoM) (May)	13-Jun-23	5:30 PM	USD	High Volatility		0.30%	0.40%
CPI (YoY) (May)	13-Jun-23	5:30 PM	USD	High Volatility			4.90%
GDP (MoM) (Apr)	14-Jun-23	11:00 AM	GBP	High Volatility		0.30%	-0.30%
PPI (MoM) (May)	14-Jun-23	5:30 PM	USD	High Volatility		0.20%	0.20%
Crude Oil Inventories	14-Jun-23	7:30 PM	USD	High Volatility			-0.451M
FOMC Economic Projections	14-Jun-23	11:00 PM	USD	High Volatility			
FOMC Statement	14-Jun-23	11:00 PM	USD	High Volatility			
Fed Interest Rate Decision	14-Jun-23	11:00 PM	USD	High Volatility		5.25%	5.25%
FOMC Press Conference	14-Jun-23	11:30 PM	USD	High Volatility			
Industrial Production (YoY) (May)	15-Jun-23	7:00 AM	CNY	High Volatility		4.10%	5.60%
Deposit Facility Rate (Jun)	15-Jun-23	5:15 PM	EUR	High Volatility		3.50%	3.25%
ECB Interest Rate Decision (Jun)	15-Jun-23	5:15 PM	EUR	High Volatility		4.00%	3.75%
Core Retail Sales (MoM) (May)	15-Jun-23	5:30 PM	USD	High Volatility			0.40%
Initial Jobless Claims	15-Jun-23	5:30 PM	USD	High Volatility			261K
Philadelphia Fed Manufacturing Index (Jun)	15-Jun-23	5:30 PM	USD	High Volatility			-10.4
Retail Sales (MoM) (May)	15-Jun-23	5:30 PM	USD	High Volatility			0.40%
ECB Press Conference	15-Jun-23	5:45 PM	EUR	High Volatility			
CPI (YoY) (May)	16-Jun-23	2:00 PM	EUR	High Volatility		6.10%	6.10%

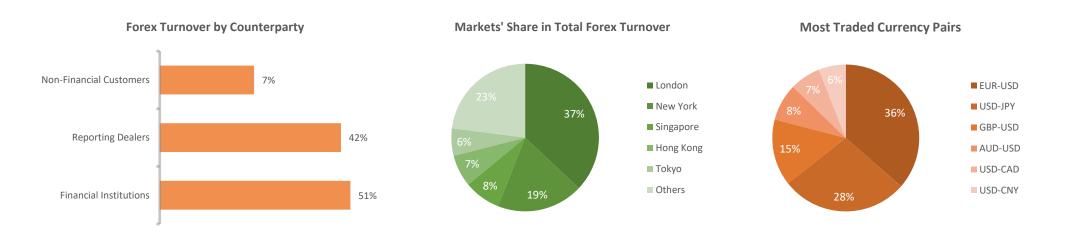
Source: Investing.com

## **FOREX MARKETS' STATISTICS**





Note: This chart shows the normal forex trading times of all the major forex trading centers across the globe in Pakistan Standard Time.



Sources: ACPL Research, Forexmarkethours, Dailyfx, Ig

## **DISCLAIMER**

This report has been prepared by Abbasi and Company (Private) Limited and is provided for information purposes only. Abbasi and Company (Private) Limited (ACPL) is engaged in brokerage business of commodities futures in Pakistan and to provide the trading/ execution facility on Pakistan Mercantile Exchange (PMEX). There is risk of loss in trading in derivatives (futures). The author, directors and other employees of Abbasi and Company (Private) Limited and its affiliates cannot be held responsible for any loss in trading. Futures; futures on margin carries a high level of risk and may not be suitable for all investors. The high degree of leverage can work against the investor/ traders. Before deciding to invest in Commodity derivatives, you should carefully consider your investment objectives, level of experience, and risk appetite. The possibility exists that you could sustain a loss of some or all of your initial investment and therefore you should not invest money that you cannot afford to lose. You should be aware of all the risks associated with futures trading in commodities and other financial products. We take no responsibility for any loss made in investment on any instruments through us. In any event Abbasi and Company (Private) Limited, its affiliates, agents will not be liable to anyone for any loss made or action taken for investment/ trading. Abbasi and Company (Private) Limited, its affiliates, directors and employees cannot be held responsible for any loss in trading due to any problem in connectivity; failure of system; technical problem in the software or any other reason whatever.

All the reports/ recommendations/ trading calls/ opinions are advisory in nature and contains the opinions of the author, which are not to be construed as investment advices. The author, directors and other employees of Abbasi and Company (Private) Limited and its affiliates cannot be held responsible for the accuracy of the information presented herein or for the results of the positions taken based on the opinion

Derivatives trading involve substantial risk. The valuation of the underlying may fluctuate, and as a result, clients may lose their entire original investment. In no event should the content of this research report be construed as an express or an implied promise, guarantee or implication by, or from, Abbasi and Company (Private) Limited that you will profit or that losses can, or will be, limited in any manner whatsoever. Past results are no indication of future performance. The information provided in this report is intended solely for informative purposes and is obtained from sources believed to be reliable. Information is in no way guaranteed. No guarantee of any kind is implied or possible where projections of future conditions are attempted. Investments in securities market are subject to market risks, read all the related documents carefully before investing.

All rights reserved by Abbasi and Company (Private) Limited. This report or any portion hereof may not be reproduced, distributed, or published by any person for any purpose whatsoever. Nor can it be sent to a third party without prior consent of Abbasi and Company (Private) Limited. Action could be taken for unauthorized reproduction, distribution, or publication.

The research analyst, primarily involved in the preparation of this report, certifies that (1) the views expressed in this report accurately reflect his/her personal views about the subject commodity/index /currency pair and (2) no part of his/her compensation was, is or will be directly or indirectly related to the specific recommendations or views expressed in this report.

### DISCLOSURE

Following exchange rates are used to convert investment and profit values:

- USD/PKR: 288
- JPY/PKR: 2.06

To arrive at our Target Price, Abbasi & Company (Private) Limited uses following methods:

- Technical Analysis
- Fundamental Analysis

Furthermore, profit and returns are inclusive of all expenses including PMEX Fee, ACPL Fee & Sales Tax

#### RESEARCH DISSEMINATION POLICY

Abbasi & Company (Private) Limited endeavors to make all reasonable efforts to disseminate research to all eligible clients in a timely manner through either physical or electronic distribution such as email, fax mail etc. Nevertheless, all clients may not receive the material at the same time.

### PREPARED BY

Muhammad Umair Javed Phone: (+92) 42 38302028

Email: umairjaved@abbasiandcompany.com

### RESEARCH DEPARTMENT

6 - Shadman, Lahore Phone: (+92) 42 38302028; Ext: 116, 117 Email: research@abbasiandcompany.com web: www.abbasiandcompany.com

### **HEAD OFFICE**

6 - Shadman, Lahore Phone: (+92) 42 38302028 Email: support@abbasiandcompany.com web: www.abbasiandcompany.com